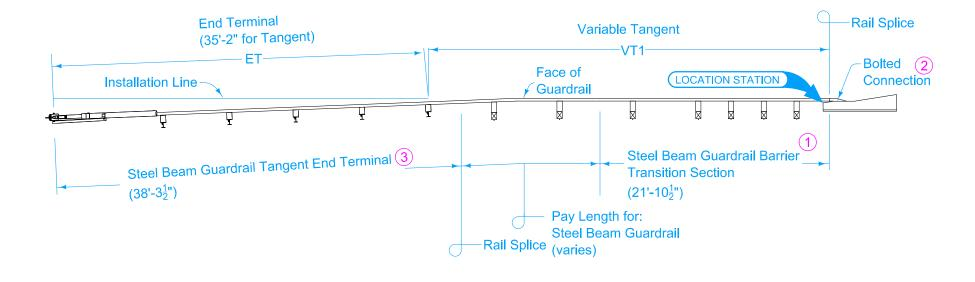
DESIGNER INFORMATION

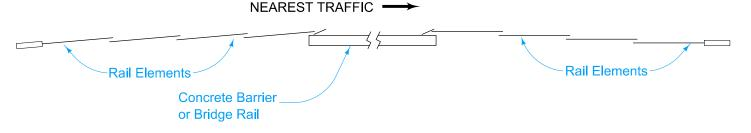
Install delineators and object markers according to SI-211.

For grading requirements, see EW-301.

For general guardrail details, see BA-200.

- (1) See BA-221.
- 2 See BA-202 for connections to concrete barriers and bridge rail end sections.
- (3) See BA-225.





LAPPING PROCEDURE

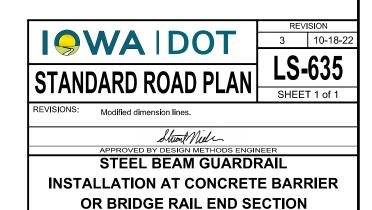
Possible Contract Items:

Steel Beam Guardrail

Steel Beam Guardrail Barrier Transition Section, BA-221

Steel Beam Guardrail End Anchor, Bolted Steel Beam Guardrail Tangent End Terminal, BA-225

Possible Tabulation: 108-8A



(MASH TL-2)