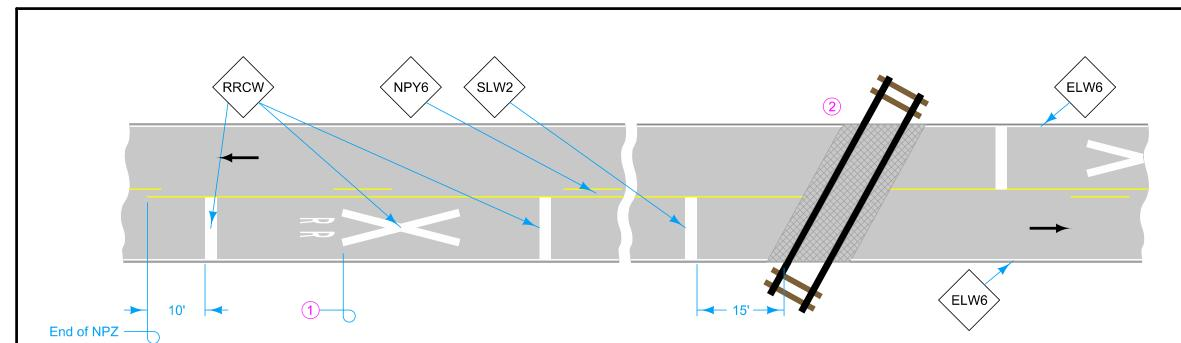
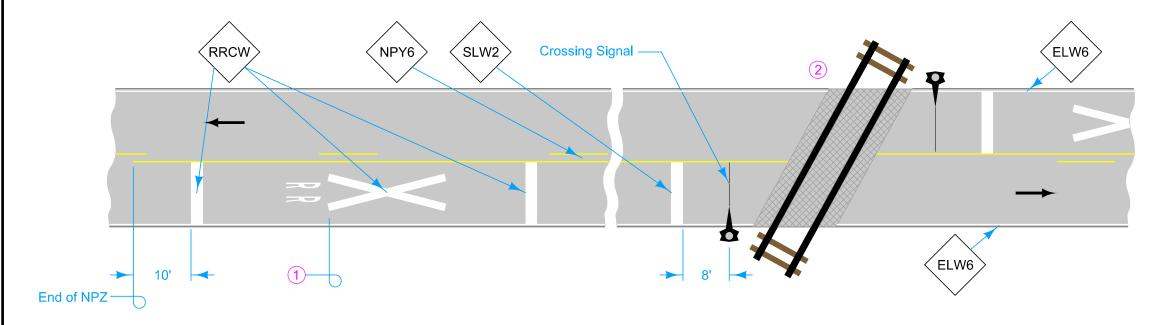
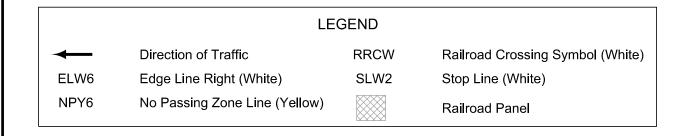
DESIGNER INFORMATION



CROSSING WITH CROSSBUCK



CROSSING WITH CROSSING SIGNAL



For line information, see PM-110.

For symbol and legend information, see PM-111.

For projects not on the Primary system the following substitutions may be made. See plan sheets for substitutions.

 $\begin{array}{ccc} \mathsf{ELW6} & \to & \mathsf{ELW4} \\ \mathsf{NPY6} & \to & \mathsf{NPY4} \end{array}$

- 1 Location of Grade Crossing Advance Warning sign (W10-1). See SI-241.
- 2 Do not place pavement markings on Railroad Panel.

Possible Contract Items:
Pavement Marking Line Items
Pavement Marking Symbol and
Legend Items

Possible Tabulations: 108-22 108-29

